October 2022

Cranford Market Insights

Cranford

OCTOBER 2022

UNDER CONTRACT

UNITS SOLD

\$519K \$561K \$600K 17 \$556K Median Median Total Average Total Average Price **Properties** Price Price **Properties** Price -35% -41% Decrease From Change From Decrease From Increase From Decrease From Decrease From Oct 2021 Oct 2021 Oct 2021 Oct 2021 Oct 2021 Oct 2021

Property Statistics

		331 2322	000 202.	o en ango
Overall	AVERAGE DOM	32	23	39%
	% OF ASKING PRICE	100%	101%	
	AVERAGE SOLD PRICE	\$561,588	\$603,264	-6.9%
	# OF CONTRACTS	17	26	-34.6%
	NEW LISTINGS	14	26	-46%
Houses	AVERAGE DOM	30	25	20%
	% OF ASKING PRICE	101%	101%	
	AVERAGE SOLD PRICE	\$654,846	\$649,470	1%
	# OF CONTRACTS	15	22	-32%
	NEW LISTINGS	12	19	-37%
Condo/Co-op/TH	AVERAGE DOM	41	12	242%
	% OF ASKING PRICE	99%	100%	
	AVERAGE SOLD PRICE	\$258,500	\$314,475	-18%
	# OF CONTRACTS	2	4	-50%
	NEW LISTINGS	2	7	-71%
	# OF CONTRACTS NEW LISTINGS AVERAGE DOM % OF ASKING PRICE AVERAGE SOLD PRICE # OF CONTRACTS NEW LISTINGS AVERAGE DOM % OF ASKING PRICE AVERAGE SOLD PRICE # OF CONTRACTS	17 14 30 101% \$654,846 15 12 41 99% \$258,500 2	26 26 25 101% \$649,470 22 19 12 100% \$314,475 4	-34.6% -46% 20% 1% -32% -37% 242% -18% -50%

Oct 2022

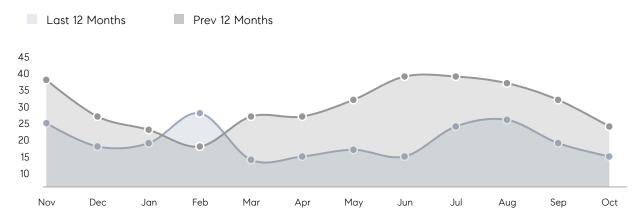
Oct 2021

% Change

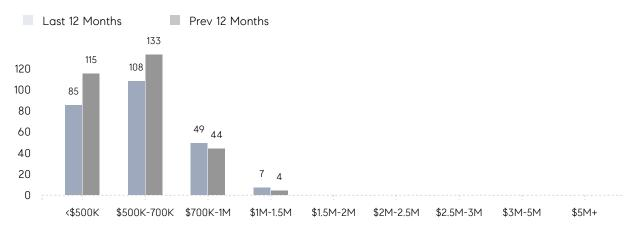
Cranford

OCTOBER 2022

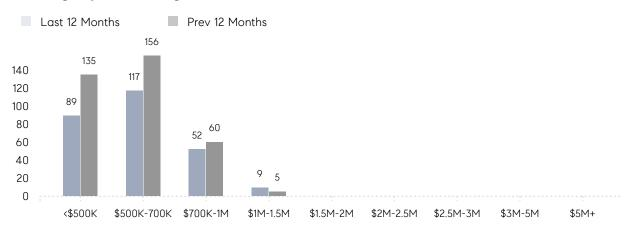
Monthly Inventory



Contracts By Price Range



Listings By Price Range



COMPASS



Compass makes no representations or warranties, express or implied, with respect to future market conditions or prices of residential product at the time the subject property or any competitive property is complete and ready for occupancy or with respect to any report, study, finding, recommendation or other information provided by Compass herein. Moreover, no warranty, express or implied, is made or should be assumed regarding the accuracy, adequacy, completeness, legality, reliability, merchantability or fitness for a particular purpose of any information, in part or whole, contained herein. All material is presented with the understanding that Compass shall not be deemed to provide legal, accounting or other professional services. This is not intended to solicit the purchase or sale of any property. Any and all such warranties are hereby expressly disclaimed. Equal Housing Opportunity.

© Compass. All Rights Reserved. This information may not be copied, used or distributed without Compass' consent.